## **Ready to Work**

## Performance and Versatility Delivered



#### Solutions for a Perfect Fit

Highly versatile in function. Constructed and approved for the harshest industrial environments. The IND570 is easily expanded with software, communication and control interfaces to meet process requirements – adding cost only when needed.




#### **Flexible Control Options**

Support for manual and automated weighing processes. Use operator routines to collect transaction data and guarantee consistency, quality and traceability. In automated systems, allow fast-updating digital I/O and integrated applications to take control, freeing operators for other assignments.



#### Secure, Efficient Access to Data

Convenient data management solutions provide data as you want it, when you need it. PLC, network, USB and standard serial communication interfaces available. Adapt data collection and transfer to meet the unique requirements of each weighing application.



#### **Performance Monitorina**

Improve system performance and avoid expensive down-time with proactive system monitoring. Smart, user-friendly diagnostic screens and reports provide important data to service personnel and system engineers, to help keep the system running at maximum potential.



# IND570 Industrial Weighing Terminal One Terminal, Many Solutions

Designed for performance and versatility, the IND570 industrial terminal is the easy choice for even the most most challenging industrial weighing applications.

The IND570 features a broad offering of functions to manage weighing applications. Introducing advances in connectivity, performance verification and efficient, secure access to critical process data, the IND570 satisfies ever-increasing demand for measurement accuracy, reliability, efficiency and traceability.



## **Technical Specifications**

## **Physical and Electrical**

Enclosures	Harsh environment model: 304L Stainless steel, IP69K certified. Includes fixed-angle brackets for wall mounting
	Panel mount model: Stainless steel front panel, aluminum chassis and integrated mounting hard-
	ware. Certified type IP65 protection
Weight	3.2 kg (7 lbs)
Operating environment	-10°C to +40°C (14°F to 104°F), 10% to 95% relative humidity, non-condensing
Input power	AC: 85-264 VAC, 49-61 Hz, 750 mA (harsh and panel enclosure types)
	DC: 20-29 VDC, 1.25A (panel-mounted enclosure only)
Scale Interface	
Supported scale types	Analog: Up to 12 350 $\Omega$ load cells, 2 or 3 mV/V cells supported. 10 VDC excitation. Analog/Digital update rate >366 Hz
	IDNet: High-Precision K-Line, +12V versions only, including T-Brick cell, M-Cell and Point-ADC

kg, lb, tons, metric tons, g, dwt, lb-oz, oz, ozt, custom unit. Unit switching and multiple unit printing

Capacity & increments 2,000,000 maximum capacity; maximum 100,000 display increments

#### **Human-Machine Interface**

Units

Display	High contrast, high resolution OLED display with 25mm-high weight indication. Decreased power
	consumption with OLED technology
Status indicators	Gross, Net, active Range/Interval, Units, Motion, Center of Zero, MinWeigh, Service Icon
Metrology line	Displays capacity, increments and approval class
System line	Displays weighing system messages and application information
Auxiliary display	Select from SmartTrac™ (graphic display of weighing status), rate (weight/time) or
	discrete I/O status
Keypad	Tactile keypad for enhanced operator experience. Clear, Tare, Print, Zero keys. Navigation keyset.
	Full alphanumeric keypad. 5 softkeys, programmable with up to 15 unique functions to customize
	operator interaction with a weighing application

## Connectivity

USB Host	USB Host (standard): Type A connection, +5V at 100mA for connected devices. Supports external
	keyboards, barcode scanners and USB memory devices for direct printing or file transfer. Use a USB
	hub for multiple device connection
Serial	COM1 serial port (standard) supports RS-232/422/485. Optional COM2 & COM3 serial ports support
	RS-232 and RS-232/422/485
Network	Optional Ethernet interface supports speeds of 10 Mb/s and 100 Mb/s using 10 Base-T, 100
	Base-TX, 100 Base-FX, and 100 Base-T4 connections. Fully compliant with IEEE standard 802.3
	and 802.3x. Full duplex flow control and half duplex back pressure communication supported. Sup-
	ports 3 simultaneous socket connections.
Protocols	MT Continuous Output, MT Continuous Extended, CTPZ input, Demand Print, Continuous Template
	output, ARM100 Remote I/O, Shared Data Server access, SICS, ASCII input
Fieldbus	Supports any one of the following options: EtherNet/IP, Analog Output (4-20 mA or 0-10 VDC), Profi-
	bus® DP, ControlNet™, DeviceNet™, Modbus TCP
Discrete I/O	Either 2 inputs and 5 outputs or 5 inputs and 8 outputs available internally
	ARM100 Remote I/O modules can be used to expand total I/O support to 13 inputs and 20 outputs
Interface update rates	PLC cyclic data: 25 Hz. Int. Discrete I/O: 50 Hz. Ext. Discrete I/O (ARM100): 25 Hz

## **Integrated Applications**

General	Simple, manual weighing, transaction counter, accumulation/totalization, automatic tare/print/clear, auto-zero maintenance,				
	x10 weight display				
Material Transfer	Standard software supports single material filling or dosing with integrated I/O control				
Checkweighing	Static checkweighing with intuitive graphical display and integrated I/O support				
Remote Display	Functions as a remote display (via a serial or ethernet connection) for another METTLER TOLEDO terminal. Simple function				
	control (clear, tare, zero, print) provided through the HMI				
Data tables	Target Table stores values for up to 200 material IDs. Tare Table stores up to 99 tare weights				
Alibi Memory	Stores individual transaction data. Export as .csv file for further use				
Printing	10 customizable templates. Manual and automatic print triggers. Standard data and service reports available. Print via serial				
	and Ethernet ports. Direct print to connected USB memory device. Direct print to USB printer is not supported				
ID Prompting	Store up to four 30-step custom routines to guide users through an operating sequence. Use to assure consistency and col-				
	lection of transaction data. Add external keyboard or barcode scanner to facilitate data entry				

#### **USB File Transfer**



## **Optional Application PACs**

Fill-570	Advanced control of automatic filling, dosing and blending of up to six materials. Refer to Fill-570 data brief for details		
Drive-570	Supports Inbound/Outbound vehicle weighing. Refer to Drive-570 data brief for details		
COM-570	Retains advanced features and functions of the IND570 while communicating with existing systems via legacy METTLER		
	TOLEDO product protocols, including 8142 Host, 8530 Host, PT6S3 and SMA. Input Command Template allows the IND570		
	to recognize and respond to customer-specific commands		
TaskExpert™	TaskExpert gives qualified programmers the ability to adapt the standard capabilities of the IND570 to more closely align with		
	a user's specific application requirements		
Performance			
Diagnostics	Error and Maintenance Logs record system events. Service icon (>==c) displays to indicate an event requiring user/service		
	attention. Terminal Status Report provides real-time system performance data		
Email	Integrated email function can deliver system notifications to designated recipients. Proxy server login supported		
Test Manager	Supports routine testing of weighing system for performance verification and compliance. Test procedures with performance		
<b>GWP®</b>	tolerances are stored in the terminal. Recommended testing periods are monitored and users prompted when routine testing		
	is needed. Standard test reports and GWP Log provide documentation for compliance efforts		
InTouch <sup>s™</sup>	When enabled, embedded InTouch actively monitors and issues alerts on equipment performance. Works within a facility's		
	existing security policies		
Web Server	Built-in web server provides tools for examining terminal operation over the network using just a web browser		

## **Approvals**

Weights and	USA	NTEP Class II 100,000d, Class III/IIIL 10,000d, CoC 13-123
Measures	Canada	Class II 100,000d, Class III 10,000d, Class IIIHD 20,000d, AM-5593
	Europe	OIML R76 Class II approved divisions determined by platform; Classes III and IIII 10,000e, TC8458
	Pending	MID R51, MID R61, Australia, South Africa, Brazil
Hazardous Please contact a METTLER TOLEDO representative for information about the IND570xx models for D		ntact a METTLER TOLEDO representative for information about the IND570xx models for Division 2 and Zone 2/22
	hazardou	s areas


**Product Safety** 








### **Terminal Dimensions**



### **Enclosure for Harsh Environments**





### **Brackets and Accessories**



Wall Mounting Brackets [Included with harsh terminal]



Positionable Bracket [22015188]



USB Extension Kit [301139560]



Ethernet Extension Kit [30139562]



Mettler-Toledo, LLC 1900 Polaris Parkway

Columbus, OH 43240 Phone 800 638 8537

Subject to technical changes © 02/2015 Mettler-Toledo, LLC 30237957

www.mt.com/IND570

For more information